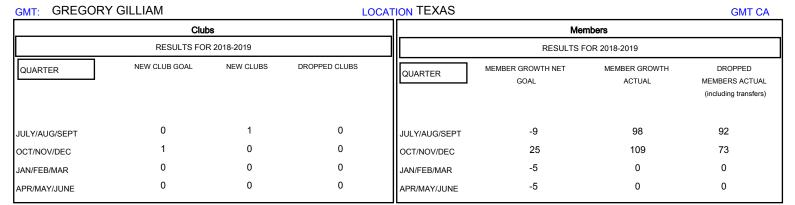
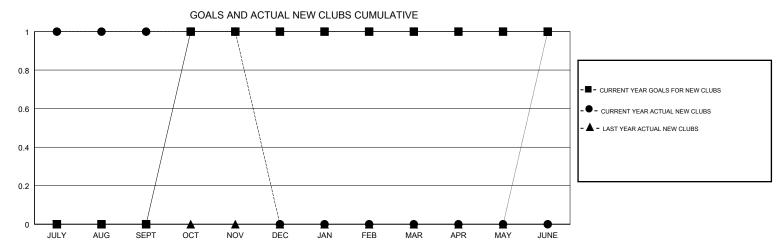


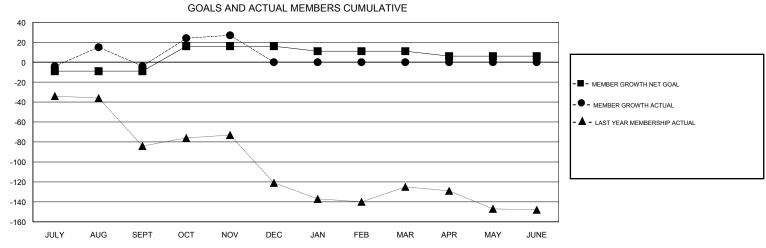
## MONTHLY MEMBERSHIP PROGRESS REPORT

District 2 S3

Results as of: 11/30/2018







DROPPED CLUBS: 0  DROPPED MEMBERS		29 CLUBS OF 52 ADDED 1 OR MORE NEW MEMBERS	GENDER DISTRIBUTION  MALE 1,224 (64.15%)  FEMALE 684 (35.85%)  Women Percentage Fiscal Year Goal: 40%	
DECEASED	9	CLICK HERE FOR CUMULATIVE  MEMBERSHIP DATA	TOTAL FAMILY UNIT MEMBERS	334
CLUB CANCELLED	0			169
OTHER	156		FAMILY MEMBERS PAYING HALF DUES	109
TOTAL	165			